PANEL DISCUSSION:

RIDE & FLY: CT TRANSPORTATION UPDATES



Carlos Desmaras

OPPENHEIMER

WITH PANELISTS

Garrett Eucalitto

COMMISIONER, CT DEPT. OF TRANSPORTATION

Michael Shea

Deputy Executive Director Finance & CFO Connecticut Airport Authority

Sen. Christine Cohen

CO-CHAIR, SENATE TRANSPORTATION COMMITTEE

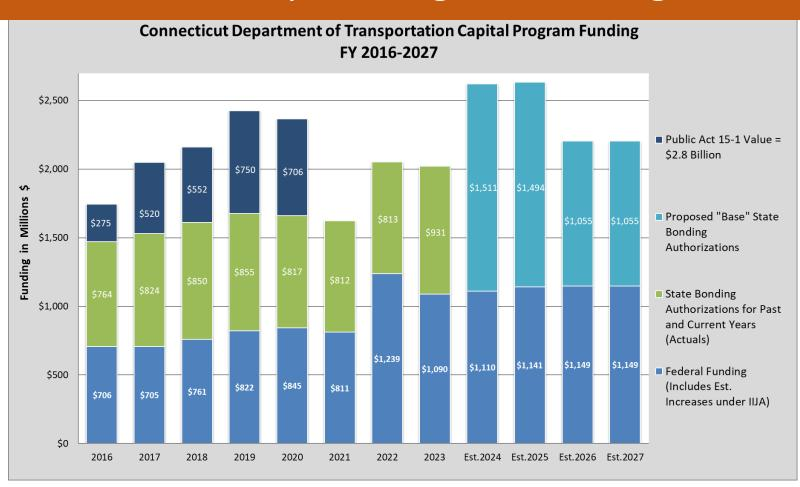
Ride, Walk, & Drive Connecticut: A Transportation Update

Commissioner Garrett T. Eucalitto
Connecticut Department of Transportation
May 23, 2023

The Inaugural Connecticut Investor Conference



Capital Program Funding





USDOT Formula Funding

FHWA	Yearly Total	Program Size Relative to 2021 Program	Increase over 2021 Program	
2021	\$ 549,841,415			
2022	\$ 788,243,862	143%	\$	238,402,447
2023	\$ 801,552,715	146%	\$	251,711,300
2024	\$ 815,127,746	148%	\$	265,286,331
2025	\$ 828,974,277	151%	\$	279,132,862
2026	\$ 843,097,737	153%	\$	293,256,322

FTA	Yearly Total	Program Size Relative to 2021 Program	Increase over 2021 Program	
2021	\$ 200,684,201			
2022	\$ 249,586,741	124%	\$	48,902,540
2023	\$ 254,675,083	127%	\$	53,990,882
2024	\$ 261,505,210	130%	\$	60,821,009
2025	\$ 267,029,567	133%	\$	66,345,366
2026	\$ 273,990,153	137%	\$	73,305,952

FHWA + FTA Formula Funding	G	irand Total by Year	Program Size Relative to 2021 Program	Increase over 2021 Program	
2021	\$	750,525,616			
2022	\$	1,037,830,603	138%	\$	287,304,987
2023	\$	1,056,227,798	141%	\$	305,702,182
2024	\$	1,076,632,956	143%	\$	326,107,340
2025	\$	1,096,003,844	146%	\$	345,478,228
2026	\$	1,117,087,890	149%	\$	366,562,274

Note: The values do not include matching State funds.

Recent Discretionary Grants Won

Grant Program	Project	Requested Amount	Total Project Cost
Bridge Investment Program - Planning	Stamford I-95 PEL (replace Bridge 32)	\$1 M	\$6 M
Bus and Bus Facilities	Bus Facility Modernization and BEB Deployment at CT Southeast Area Transit District (SEAT)	\$20.4 M	\$44.75 M
Bridge Investment Program – Large Bridge	Gold Star Memorial Bridge	\$158.2 M	\$316.3 M
All Stations Accessibility Program	Waterbury Branch Line Accessibility Improvements Project to upgrade the Ansonia, Beacon Falls & Seymour stations	\$29.6 M	\$37 M
Strengthening Mobility and Revolutionizing Transportation (SMART) – Phase 1 Planning	Connecticut Integrated Transit Mobility Project (CT-ITMP)	\$2 M	\$2 M



Major Programs & Projects

 Traffic Safety Program Active Transportation New Bridge Formula Program New Climate & Resilience Formula **Programs** Public Transportation Highways & Bridges New Haven Line Improvements Stamford Transportation Center **Improvements** Future Capital Improvements

Future Capital Improvements





















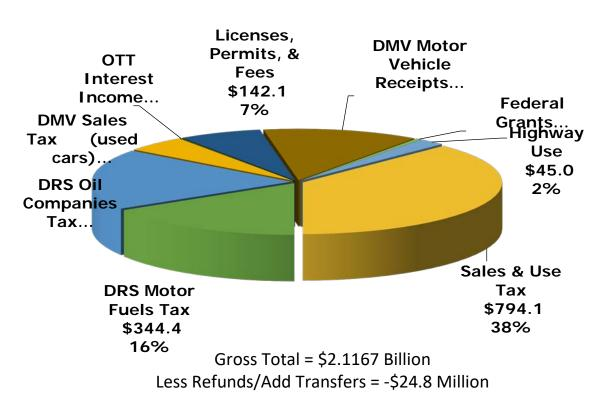






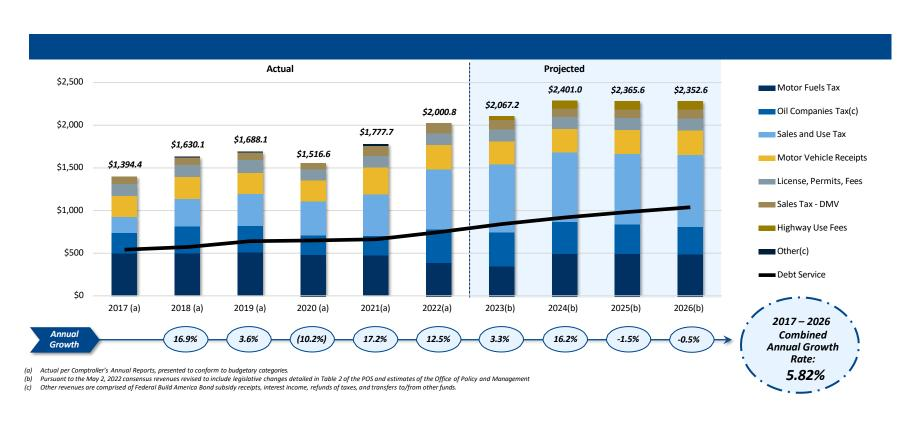
Special Transportation Fund Revenue Sources

FY 2023 Estimated Revenues \$2.0919 Billion



Stability and Strength

Total Pledged Revenues Have Been Stable



Thank you











Connecticut

Airport Authority

Michael W. Shea, CPA
Deputy Executive Director –
Finance, Business Development,
Planning & Engineering



• <u>Timeline</u>

- Connecticut Airport Authority (CAA) established during the 2011 legislative session
 - Created to own, operate, and develop Bradley International Airport (BDL) and five general aviation airports
- Assumed control of airports from Department of Transportation in July 2013

Benefits

 Can act efficiently and nimbly, respond to rapidly changing market conditions due to quasi-public agency structure



 Collectively, CAA airports support \$4 billion of total economic output, including the support of over 25,000 jobs



WE ARE







Routes

- Seven consecutive years of passenger growth (2013-2020)
- Recently welcomed back non-stop Dublin, Ireland service and launched a Breeze Airways base of operations
- BDL currently offers more routes now vs. pre-pandemic

Amenities

 Escape Lounge, new elevator bank and information booth, total restroom renovation, 90% of restaurants new/renovated

Accolades

- USA Today Readers' Choice 7th best small airport
- Conde Nast Readers' Choice 2nd best airport in the US
 - Top-10 for the 6th consecutive year





SERVICE


GROWTH





- Ground Transportation Center
 - Consolidates all rental car operations
 - Adds over 800 public parking spots
 - Eliminates over 260,000 annual shuttle trips
 - Will offer enhanced access to public transit
- Checked Baggage Inspection Services Facility
 - Customer service enhancement for travelers with checked bags
 - Enhances capacity for airline growth
- Vertical Circulation Project
 - Streamlines the passenger deplaning process
 - Expands TSA security checkpoint capacity







DEVELOPMENT



Waterbury-Oxford Airport

- Atlantic Aviation: Opened a Customs and Border Protection facility in partnership with the CAA
- Clay Lacy: Broke ground on the \$20 million first phase of its airport development
- Tradewind Aviation: Announced the purchase of 20 new aircraft, doubling the company's fleet

Groton-New London Airport

- Significant terminal upgrades launching soon
- Major apron work recently completed, and extensive runway rehabilitation work planned

Hartford-Brainard Airport


Important safety project underway to remove obstructions to protected airspace surfaces



GENERAL AVIATION









PROTECTING CLEAN AIR

Transportation is the single-largest source of greenhouse gas emissions in the state.

Enacted the Connecticut Clean Air Act to address carbon emissions

- •Charging infrastructure
- •Traffic signal modernization
- •Electrification of buses
- •Adoption of CA medium-and-heavy-duty emissions standards
- Carbon Budget






- •Lowering the BAC to .05
- •Automated traffic enforcement
- •Creating a new State Police fatal collision reduction team







A CONNECTED CONNECTICUT

- MicroTransit Service
- •Infrastructure Investment and Jobs Act
- •Community Connectivity Grant Program
- Expanded Bus Routes
- •New Rail Cars